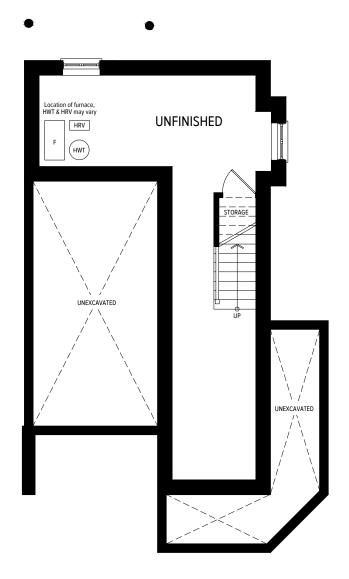
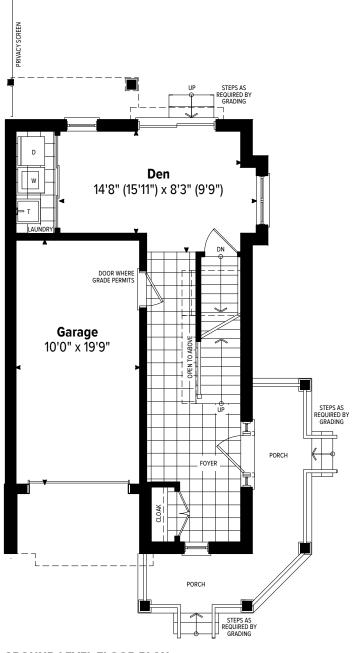
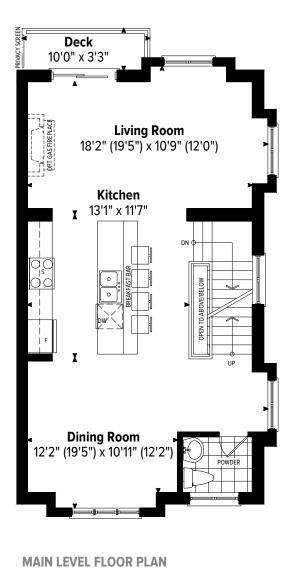


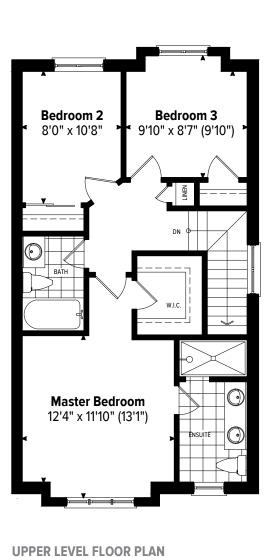
3 BEDROOM 1,841 SQ.FT.

4 BEDROOM OPTION 1,841 SQ.FT.



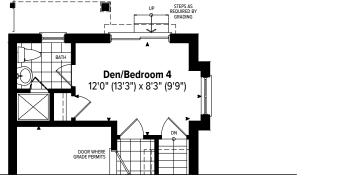


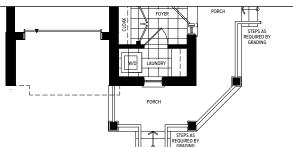




BASEMENT FLOOR PLAN

GROUND LEVEL FLOOR PLAN





OPTIONAL GROUND LEVEL FLOOR PLAN

Dining Room
13'1" x 11'7"

| 13'1" x 11'7" | 15'2" | 15'2" | 15'2" | 15'2" | 15'2" | 15'2" | 15'2" | 15'2" | 15'2" | 15'2" | 15'2" | 15'2" | 15'2" | 15'2" | 15'2" | 15'2" | 15'2" | 15'2" | 15'2" | 15'2" | 15'2" | 15'2" | 15'2" | 15'2" | 15'2" | 15'2" | 15'2" | 15'2" | 15'2" | 15'2" | 15'2" | 15'2" | 15'2" | 15'2" | 15'2" | 15'2" | 15'2" | 15'2" | 15'2" | 15'2" | 15'2" | 15'2" | 15'2" | 15'2" | 15'2" | 15'2" | 15'2" | 15'2" | 15'2" | 15'2" | 15'2" | 15'2" | 15'2" | 15'2" | 15'2" | 15'2" | 15'2" | 15'2" | 15'2" | 15'2" | 15'2" | 15'2" | 15'2" | 15'2" | 15'2" | 15'2" | 15'2" | 15'2" | 15'2" | 15'2" | 15'2" | 15'2" | 15'2" | 15'2" | 15'2" | 15'2" | 15'2" | 15'2" | 15'2" | 15'2" | 15'2" | 15'2" | 15'2" | 15'2" | 15'2" | 15'2" | 15'2" | 15'2" | 15'2" | 15'2" | 15'2" | 15'2" | 15'2" | 15'2" | 15'2" | 15'2" | 15'2" | 15'2" | 15'2" | 15'2" | 15'2" | 15'2" | 15'2" | 15'2" | 15'2" | 15'2" | 15'2" | 15'2" | 15'2" | 15'2" | 15'2" | 15'2" | 15'2" | 15'2" | 15'2" | 15'2" | 15'2" | 15'2" | 15'2" | 15'2" | 15'2" | 15'2" | 15'2" | 15'2" | 15'2" | 15'2" | 15'2" | 15'2" | 15'2" | 15'2" | 15'2" | 15'2" | 15'2" | 15'2" | 15'2" | 15'2" | 15'2" | 15'2" | 15'2" | 15'2" | 15'2" | 15'2" | 15'2" | 15'2" | 15'2" | 15'2" | 15'2" | 15'2" | 15'2" | 15'2" | 15'2" | 15'2" | 15'2" | 15'2" | 15'2" | 15'2" | 15'2" | 15'2" | 15'2" | 15'2" | 15'2" | 15'2" | 15'2" | 15'2" | 15'2" | 15'2" | 15'2" | 15'2" | 15'2" | 15'2" | 15'2" | 15'2" | 15'2" | 15'2" | 15'2" | 15'2" | 15'2" | 15'2" | 15'2" | 15'2" | 15'2" | 15'2" | 15'2" | 15'2" | 15'2" | 15'2" | 15'2" | 15'2" | 15'2" | 15'2" | 15'2" | 15'2" | 15'2" | 15'2" | 15'2" | 15'2" | 15'2" | 15'2" | 15'2" | 15'2" | 15'2" | 15'2" | 15'2" | 15'2" | 15'2" | 15'2" | 15'2" | 15'2" | 15'2" | 15'2" | 15'2" | 15'2" | 15'2" | 15'2" | 15'2" | 15'2" | 15'2" | 15'2" | 15'2" | 15'2" | 15'2" | 15'2" | 15'2" | 15'2" | 15'2" | 15'2" | 15'2" | 15'2" | 15'2" | 15'2" | 15'2" | 15'2" | 15'2" | 15'2" | 15'2" | 15'2" | 15'2" | 15'2" | 15'2" | 15'2" | 15'2" | 15'2" | 15'2" | 15'2" | 15'2" | 15'2" | 15'2" | 15'2" | 15'2" | 15'2" | 1

OPTIONAL MAIN LEVEL FLOOR PLAN